
# Seating



**.**mdd

## **Contents:**

Agora – 3

New School – 15

**Ultra - 25** 

**Ulti – 35** 

Grace - 47

Mesh - 55

Bazalto - 63

Shila - 69

Kaiva – 81

Frank - 89

Sava - 97

Gaya - 105

**Tanya – 111** 

**Ayla - 117** 

Shelf ES04

Frame AR02

## Agora

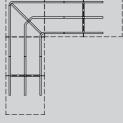
## by Form Us With Love

Being comprised of five elements, it can serve as a bench, a shelf, a sofa or a combination of these units at the same time.

With two seat types, table top and three-tiered

to the character and size of space arranged – from partitioned meeting point to a place to socialise or to welcome visitors. With original meaning of its name in mind, Agora fosters collaborative behaviours.

shelving unit to choose from, Agora embodies INTERIOR IC DESIGN FF flexibility. Built on tubular structure, it can be as long as you need it to be. Combine these squareshaped units and create any sitting area suited Sofa ES02 Table ES03 Bench ES01 Frame AR01 AR1S element AR1K elements to end any configuration to connect separate frame Frame AR04 Frame AR05





Frame: AR1K + AR02 + AR01 + 3 x AR1S + AR04 + AR03 Elements for frame units: 2 x ES03 + ES04 + 5 x ES02 + 4 x ES01 3016 / 3045 / 913 122 7/8" / 125" / 36"








,mdd











Frame: 2 x AR01 + AR1K + AR1S Elements: 2 x ES02 + 2 x ES03 2436 / 609 / 652 100" / 25" / 25 5/8"

## **New School**

by Form Us With Love

To create opportunities through small means, it offers a vast number of combinations tailored to the way you want it.

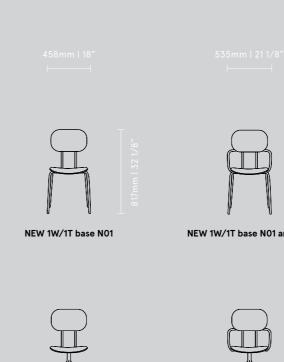
Find possibilities within its humane and simple construction to make a complete range of typologies for the kinds of activities happening today within the many spaces from cafe to home and office. Growing on the classic school chair, New School provides a range

of options available to meet the varied ergonomic requirements of modern office environment – add castors for mobility, headrest for increased comfort or choose an option with armrest to support a range of arm postures.



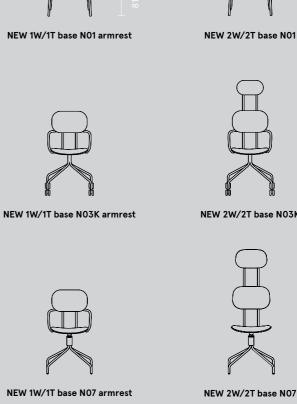






NEW 1W/1T base NO3K

NEW 1W/1T base N07







15





New School 1T with N01 base + armrest 538 / 550 / 817 21 1/8" / 21 5/8" / 32 1/8"



New School 2T with N03K base + armrest  $_{550}\,/\,603\,/\,1186$  21  $_{5}/8''\,/\,23\,6/8''\,/\,46\,6/8''$ 



16

New School 1T with N03K base + armrest 550 / 550 / 817 21 5/8" / 21 5/8" / 32 1/8"





mdd.eu





New School 1T with N03K base + armrest 550 / 550 / 817 21 5/8" / 21 5/8" / 32 1/8"

New School 1T with N05H base 517 / 550 / 1175 20 /8" / 21 5/8" / 46 2/8"



## **Ultra**

### by Krystian Kowalski

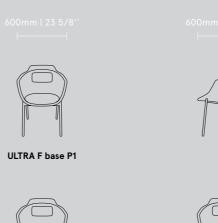
Ergonomically-shaped shell seat and numerous metal and wooden base options — Ultra means many solutions.

The most striking feature of the Ultra armchair forms the cushion fastened to its backrest. Designed not only to catch the eye, it provides comfort needed to make sitting a pleasure. Fusing distinctive design and maximum functionality, the Ultra armchair will fit multitude of

uses around your office or even at home — from formal gatherings in conference room to family meetings in dining area.







ULTRA F base P11
















ULTRA FW base P9





ppm,






ULTRA F with P7KM/P7KT base 600 / 600 / 850 23 5/8" / 23 5/8" / 33 4/8"



ULTRA FW with P9 base 600 / 600 / 850 23 5/8" / 23 5/8" / 33 4/8"







ULTRA F with P1 base 600 / 600 / 850 23 5/8" / 23 5/8" / 33 4/8"



ULTRA F with P7KM/P7KT base 600 / 600 / 850 23 5/8" / 23 5/8" / 33 4/8"



ULTRA F with P7 base 600 / 600 / 850 23 5/8" / 23 5/8" / 33 4/8"



## Ulti

## by Krystian Kowalski

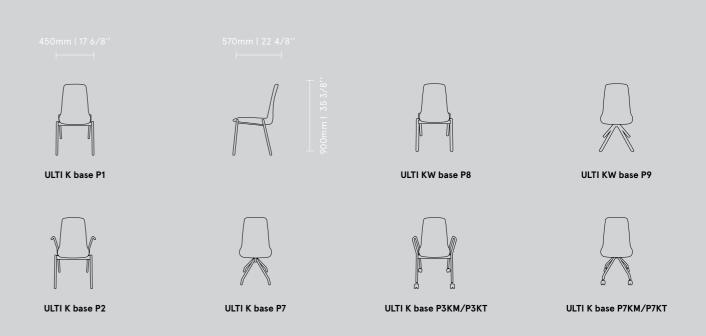
A combination of minimalist design and high comfort — Ulti sets a new standard for conference chairs.

With a wide range of finishes and base options it perfectly adapts to a variety of aesthetics, work styles, and environments — from offices or public utilities to home interiors. Designed to be eye-catching yet functional, the Ulti chair can be provided with castors or glides and

armrests as well. Whether with hard-wearing metal base, or wooden one with homely feel, it ensures long-term comfort.







ppm,

ULTI K with P3KM base 450 / 570 / 900 17 6/8" / 22 4/8" / 35 3/8"



### ULTI K with P1 base

450 | 570 | 900 17 6/8" | 22 4/8" | 35 3/8"



ULTI K with P7 base 450 / 570 / 900 17 6/8" / 22 4/8" / 35 3/8"



ULTI K with P7KT base 450 / 570 / 900 17 6/8" / 22 4/8" / 35 3/8"





mdd.





ULTI KW with P8 base 450 / 570 / 900 17 6/8" / 22 4/8" / 35 3/8"













ULTI KW with P9 base 450 / 570 / 900 17 6/8" / 22 4/8" / 35 3/8"



ULTI KW with P8 base 450 / 570 / 900 17 6/8" / 22 4/8" / 35 3/8"

## Grace

## by Krystian Kowalski

The Grace furniture family includes sofa, armchair and two tables - featuring sleek design and thoughtful proportions, it graces every room.

Thanks to the combination of distinct seat lines and minimalist frame style it gains a sculptural character. Available in a variety of finishes, this line provides a wide spectrum of arrangement possibilities. That's why not only does the Grace sofa work well in a spacious lobby

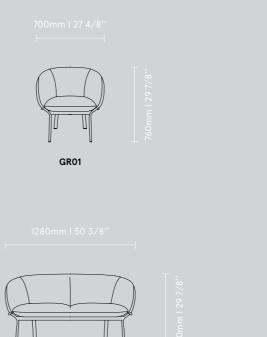
GR02

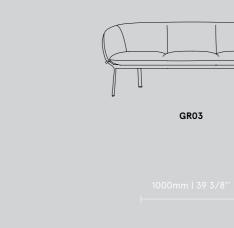
of skyscrapers but also in a tiny home office. When combined together, sofas and tables create a lounge area infused with a touch of elegance. Thoughtfully chosen seat materials ensure high comfort of use.



















GR01 700 | 650 | 760 27 4/8" | 25 5/8" | 29 7/8"




GR03 1860 | 650 | 760 73 2/8" | 25 5/8" | 29 7/8"



GR02S 1000 / 800 / 450 39 3/8" / 31 4/8" / 17 6/8"









Grace GR01 700 | 650 | 760 27 4/8" | 25 5/8" | 29 7/8"



Grace GR02S 1000 / 500 / 450 39 3/8" / 19 5/8" / 17 6/8"

## Mesh

### by Krystian Kowalski

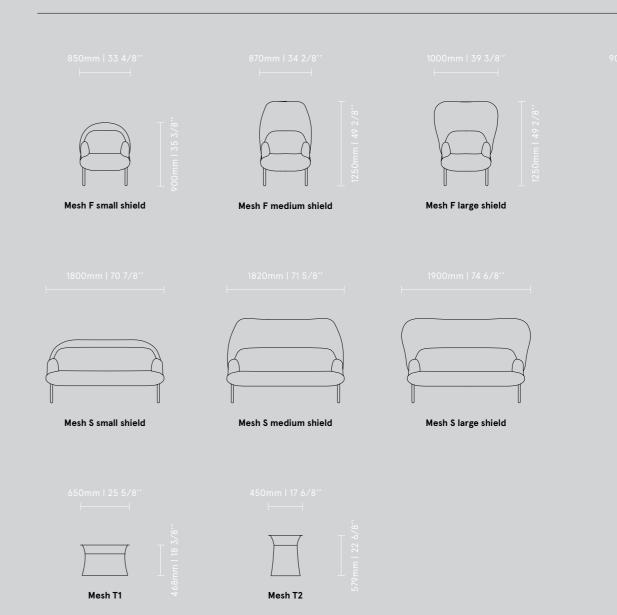
Designed to create friendly office spaces, it can be easily customised to fit a specific space or need.

The Mesh line offers a sofa, an armchair and two tables that bring comforts of home to the workplace. Thanks to its design, it may serve as a place to relax as well as a piece of decoration, and finally as a functional item. The shield available in three sizes becomes the most striking feature of this range – use it to create a

comfortable oasis or a less informal meeting area. Being more than beautifully crafted seating solution, Mesh combines a tailored, craft-based approach with the precision of high-volume technology.











Mesh F with a small shield 850 / 900 / 900 33 4/8"/ 35 3/8" / 35 3/8"



Mesh F with a medium shield 870 / 900 / 1250 34 2/8" / 35 3/8" / 49 2/8"



Mesh F with a large shield 1000 / 900 / 1250 39 3/8" / 35 3/8" / 49 2/8"



Mesh S with a small shield 1800 / 900 / 900 70 7/8" / 35 3/8" / 35 3/8"



Mesh S with a medium shield 1820 / 900 / 1250 71 5/8" / 35 3/8" / 49 2/8"



Mesh S with a large shield 1900 / 900 / 1250 74 6/8" / 35 3/8" / 49 2/8"





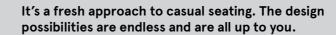




Mesh F with a medium shield 870 / 900 / 1250 34 2/8" / 35 3/8" / 49 2/8"

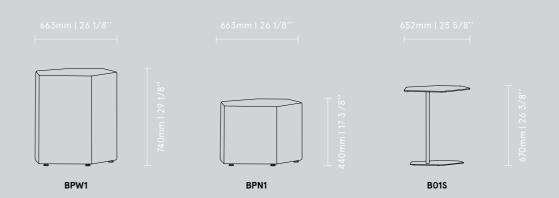
## **Bazalto**

### by Andreas Krob



Inspired by the Giant's Causeway in Northern Ireland, Bazalto is a new, fun and creative way to design a modern seating arrangement for every office space. With a wide array of fabrics in invigorating colours to choose from, it is easy to personalise. Group them to make one large seating piece fostering collaboration or arrange them separately to create clusters of small units for more privacy. Combine two different heights – the shorter pouf for a seat and the taller one for a backrest – to achieve perfect solution to office seating needs.










BPW1 663 / 522 / 740 26 1/8" / 20 4/8" / 29 1/8"

BPN1 663 / 522 / 440 26 1/8" / 20 4/8" / 17 3/8"

BO1S 652 / 505 / 670 25 5/8" / 19 7/8" / 26 3/8"



SHILA P base \$10K

## Shila


### by Javier Cuñado

### Offering multiple choices, Shila is a chair that adapts to you.

It's a flexible solution provided in a simple form. Inspired by an idea to meet both office and contract market, this collection offers numerous customisation options including a series of bases, optional armrest and seat cushion. Not only does Shila serve as a guest chair, but also can be a bench with comfortable table top.

All that is available in a subdued colour palette that adds style to any space. Designed to create and elaborate "new efficiency" at work, this seating line promotes motivation, collaboration, movement and dynamism.





68 69


SHILA B











mdd.eu





SHILA B 1625 / 545 / 815 65" / 21 4/8" / 32 1/8"







SHILA P base S01 590 / 590 / 815 23 2/8" / 23 2/8" / 32 1/8"



SHILA P base S07K 590 / 590 / 815 23 2/8" / 23 2/8" / 32 1/8"



## Kaiva

### by Dymitr Malcew

Characteristic form and modular structure -Kaiva is a soft furniture system that allows its users to create their own set.

The line was inspired by an image of stacked stones. According to the concept, various configurations are based on just few elements, that can be freely combined and modified. As its name means conversation in Japanese, Kaiva can serve both as a place of collaborative

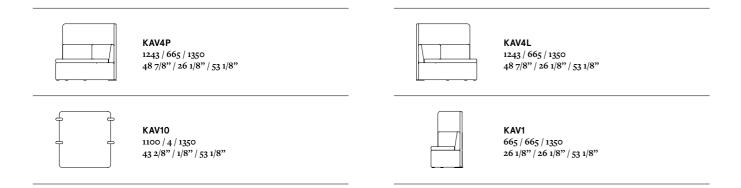
work and informal meetings as well as a place of individual focused work. Featuring soft form, touchfriendly fabrics and large colour palette, it introduces positive atmosphere into a workplace. This range can be used in office spaces, hotels, waiting areas and public places.





Kaiva






mdd.eu

85





KAV6L 1243 | 665 | 760 48 7/8" | 26 1/8" | 29 7/8"



KAV3 665 | 665 | 760 26 1/8" | 26 1/8" | 29 7/8"



## Frank

### by Krystian Kowalski

Precision of workmanship and maximum comfort of use - the Frank armchair is created in harmony with ergonomics to bring comforts of home into the workplace.

The minimalist design provides us with sophistication of large executive armchairs. With two base types to choose from: classic 4-legged or 4-star swivel frame, Frank can be used in a variety of spaces, such as lounge-, team work- or

reception areas. The cushion provided underlines the ergonomics of its design, while tilted seat creates a sense of serenity. Being elegant, it is designed for work as well as relaxation.

Frank base F01 Frank base F02










Frank base F01 792 / 749 / 907 31 1/8" / 29 4/8" / 35 6/8"



Frank base F02 792 | 749 | 907 31 1/8" | 29 4/8" | 35 6/8"







Frank base F01 792 / 749 / 907 31 1/8" / 29 4/8" / 35 6/8"



## Sava

### design mdd

Personalised comfort for all users in one ergonomic solution — Sava was designed to handle long hours of sitting.

Every part can be tailored to the needs of today's workplace. It supports a great range of postures through

flexible backrest and sliding seat. Height, width and depth adjustable armrests let you rest the arms. Customisation options include curved headrest and movable lumbar support. Breathable mesh on the backrest creates ideal seat comfort. Enabling you to express your company's brand, its finishes offer abundance of choice.










Sava 640 / 610 / 1145-1335 25 2/8" / 24" / 45 1/8"-52 4/8"











Sava 640 / 610 / 1145-1335 25 2/8" / 24" / 45 1/8"-52 4/8"

# Gaya


### design mdd

Waiting hall, conference room or open-plan office — Gaya is a multi-purpose chair that perfectly complements every workspace.

Whether four-legged or with cantilever, it's suitable for a wide range of applications. Little storage space is

required as it stacks. Available with either arm or armless designs, Gaya can be customised to perform well in any setting. While the backrest is covered in an airy mesh, the seat can be upholstered with a vast selection of fabrics or made of durable plastic. Four leg base can be provided with castors for mobility.









Gaya 490 / 515 / 835 26" / 20 1/8" / 32 4/8"





### design mdd

Spine-friendly shape of the backrest and easy-touse mechanisms — Tanya delivers performance that meets varied ergonomic requirements.

While adjustable armrests allow your arms to rest comfortably, lumbar support reduces pressure in the

lower back. Synchronous mechanism ensures long-term comfort during work, as the seat tilts when the backrest does. Elastic mesh used on the backrest lets your back breathe. Whether it's personal workstation or home office, its classic design fits into any work environment.










ppw,





Tanya 660/ 560 / 950-1070 26" / 22" / 37 3/8"'-42 1/8"

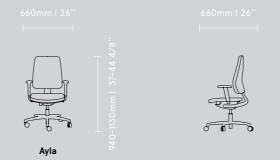
# Ayla

### design mdd


Simple form combined with mechanisms allowing to adjust a chair to its user – Ayla provides all-day comfort.

The shape of polyurethane and upholstered backrest as well supports the spine's natural curve, reducing the strain on your back. Offering seven levels of backrest height adjustment, it fits your body even better. Another mechanism used moves backrest and seat at the same time, so that it's easy to change working positions. Thanks to optimal dimensions and universal optic, Ayla works well as an equipment for small home office and as solution for multi-station arrangement.












Alya 660 / 660 / 940-1130 26" / 26" / 37-44 4/8"







Alya 660 | 660 | 940-1130 26" | 26" | 37-44 4/8"

# Designers



### Krystian Kowalski

As a hands-on designer my work process combines a full-scale models and prototypes with technology research and advance cad modelling. This methodical approach is focused on revealing the essence of each design. I believe experiencing the product is the only way to develop valuable furniture. Fundamentally I look at design as an exercise in creating value.



### **Dymitr Malcew**

I'm inspired by things that happen on the periphery and at the intersection of disciplines, cultures and experiences. Regardless of the scale, form or style of the product, designing "experiences" is always the priority. Frame, material and detail is a form of communication with the user.



#### Form Us With Love

Good design is a hard question—it's in the eye of the beholder. But if you manage to put a material on the right spot, in both an interior or a product, you come quite for.



#### **Andreas Krob**

A good office chair should be intuitive in how it's used.



#### Javier Cuñado

In a smart working environment, each team member should be supported to improve their efficiency.