

## GUIDA RAPIDA DI PRONTO SOCCORSO PALLONE RIANIMATORE PORTATILE

PORTABLE RESUSCITATOR BAG FIRST AID BASIC GUIDE

BALLON DE RÉANIMATION PORTATIF GUIDE RAPIDE DE PREMIER SECOURS

BALÓN REANIMADOR PORTÁTIL GUÍA RÁPIDA DE URGENCIAS

BALÃO DE REANIMAÇÃO PORTÁVEL GUIA RÁPIDA DE PRONTO SOCORRO

ΦΟΡΗΤΟ ΜΠΑΛΟΝΙ ΑΝΑΖΩΟΓΟΝΗΣΗΣ Γρήγορος οδηγός πρώτων βοηθειών

> كرة مطاطية منعشة سهلة النقل دليل سريع للإسعاف الأولى

GIMA Spa - Via Marconi, 1 - 20060 Gessate (MI) - Italia

ITALIA: Tel. 199 400 401 (8 linee r.a.) - Fax 199 400 403 E-mail: gima@gimaitaly.com - www.gimaitaly.com

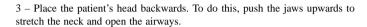
INTERNATIONAL: Tel. ++39 02 953854209 - Fax ++39 02 95380056 E-mail: export@gimaitaly.com - www.gimaitaly.com

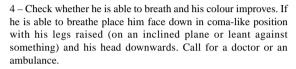


## Portable resuscitator bag First aid basic guide



- 1 Check that the patient is far from source of dangers: smoke, fire, water, gas, toxic fumes, live electric cables etc.
- 2 Check that the airways are not blocked. In case water, saliva or foreign bodies are present, relieve them by means of a mouth gag, positioning it between the patients' teeth to avoid having your hands hurt.



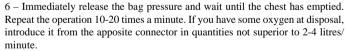




If he is not able to breathe artificial respiration is needed nonstop until the patient breathes by himself or a doctor comes.

## 5 - Artificial respiration with the bag Gima

Press the mask over the patient's face, cover mouth and nose. Keep the head completely thrown back and with the same hand holding the mask, push the jaws forwards. Compress the bag thoroughly and check that the chest expands. To keep the airways open, you can make use of one of the cannulas provided with the bag and position it under the mask. Pay attention that the tongue does not block the throat. In this case make use of the apposite pliers to pull it towards the outside.



Check the presence of heart beating on the patient's neck.

If heart beating is present: Keep on with artificial respiration until he breathes by himself.

If heart beating is not present: The patient's heart has stopped. Act urgently because after 4 minutes the lack of oxygen could cause brain damages.

7 – In case of cardiac arrest, it is necessary to apply external cardiac massage. Move your hands down to the chest at the heart level, press down 60-70 times a minute. During compression check for neck pulsation. WARNING: Children require a much lower pressure and use only one hand. Every 5-8 compressions carry out a blow in artificial respiration. Keep on compression until neck pulsation is well defined and at least for an hour. Even after the patient's heart resume beating it could be necessary to continue the artificial respiration for a long time.

